



FSC® label

31 x 49 mm

EXAMPLE OF PORTRAIT FORMAT



EXAMPLE OF LANDSCAPE FORMAT



EXPLANATIONS

Information area
This area is where you should place your text
and images.

Safety area (3 mm)

Do not place any text or information in this area in order to prevent unwanted bleed.

Bleed (2 mm)

Place backgrounds and bled-off images in this additional area in order to prevent white borders after trimming.

FSC® label
The FSC® label (example on page 2) is printed by
SAXOPRINT. Please do not place any text here.
However, you will need to create backgrounds to
avoid white borders.

Distance from the margin 8 mm bottom left and bottom right

FSC® label (31 x 49 mm)

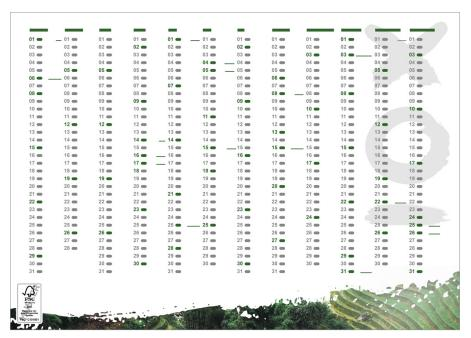
The FSC® label still has a 2 mm white space all around. Please choose whether the FSC® label should be placed on the front, back, bottom left, or bottom right.



FSC® label

31 x 49 mm

Example for A2 (594 x 40 mm) landscape



FSC® label placement: front, bottom left

Example for A3 (420 x 297 mm) landscape



FSC® label placement: front, bottom right

FSC® label (31 x 49 mm)

The FSC® label still has a 2 mm white space all around. Please choose whether the FSC® label should be placed on the front, back, bottom left, or bottom right.